www.jrasb.com

https://doi.org/10.55544/jrasb.2.3.37

ISSN: 2583-4053

Leveraging Data-Driven Insights to Enhance Market Share in the **Media Industry**

Ankur Mehra Independent Researcher, USA.



www.jrasb.com || Vol. 2 No. 3 (2023): June Issue

Received: 14-05-2023 Revised: 24-05-2023 Accepted: 02-06-2023

ABSTRACT

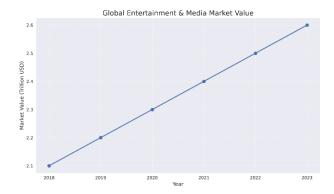
This comprehensive research paper explores the pivotal role of data-driven insights in augmenting market share within the media industry. The study investigates various facets of data analytics, including audience segmentation, content optimization, and personalization strategies. It delves into the technological infrastructure required for effective data analysis, examines consumer behaviour insights, and discusses monetization strategies informed by data. The paper also addresses competitive intelligence, content creation and distribution, organizational culture, regulatory compliance, and future trends in media analytics. By synthesizing current research and industry practices, this study provides a roadmap for media companies to leverage data-driven approaches for sustainable growth and competitive advantage.

Keywords- Media industry, data analytics, market share, audience segmentation, content optimization, personalization, big data, artificial intelligence, consumer behavior, monetization strategies, competitive intelligence, data-driven culture, regulatory compliance, ROI measurement, predictive analytics.

I. INTRODUCTION

A. Overview of the Media Industry Landscape

The media industry has been transformed greatly in recent years due to the impact of technology, growth of the consumer market and the social networking. The incumbents in the traditional media industries are under pressure from great new competitors, while the new players are challenging the well-established industry frameworks. From the data obtained from the report by PwC (2019), it was seen that the global entertainment and media market had a value of \$2.1 trillion in 2018 and is forecast to increase to \$2 trillion in the coming year. up to \$ 6 trillion by 2023 year where digital revenues will greater than account 50% of entire volumes.



B. Importance of Data-Driven Decision Making

With these fast change dynamics, decision making especially that involving the use of data, has become essential for survival and growth of media companies. The immense amount of data in response to digital engagements offers unique possibilities in comprehending behaviour and experience, as well as improving content and targeting. According to McKinsey & Company (2016), organisations that apply

www.jrasb.com

Volume-2 Issue-3 || June 2023 || PP. 291-304

https://doi.org/10.55544/jrasb.2.3.37

ISSN: 2583-4053

analysis to gain insights about their customers, have a 23x greater chance of winning new customers, 6x greater chance of improving customer loyalty and a 19x greater chance of generating profit.

C. Thesis Statement

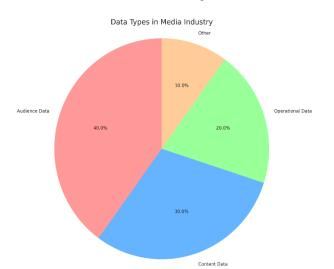
The thesis of this research paper is that media companies must use analytical intelligence to improve their market share as the industry becomes overcrowded. This way, using such strategies as big data and data mining, media organizations can improve their insights in the target audience, adjust the strategies of content production and promotion, and create efficient revenue models, which will help the media outlets achieve lasting development and gain stronger competitive advantage.



II. CURRENT STATE OF DATA ANALYTICS IN MEDIA

A. Types of Data Available in the Media Industry

Media industry utilize wide variety of data types, which can be divided into audience, content and operational data. Worldwide AC will increase from 33 ZB in 2018 to 175 ZB in 2025 and media is expected to be a major driver of this (Reinsel et al., 2018). According to Deloitte (2019), it further reveals that 69% of the media firms regard the audience data as their most crucial commodity. The mentioned diverse data types provide the potential to get the comprehensive view of business with better decision making.



B. Key Players and Data Platforms

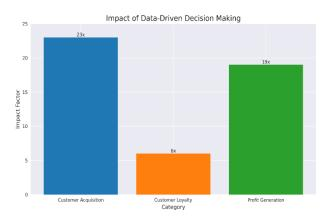
There are giants and new players are new entrants joining media analytics market. Currently, there are only two providers who serve cross-platform audience measurement, namely ComScore and Nielsen. customers generate more than 500 billion daily transactions (Adobe, 2019) while Google Analytics serves 56 percent of the internet users. According to W3Techs, 2020, it stands at 2% of all the websites all over the world. Meanwhile, some of the more specific applications, for instance Chartbeat, is tailored towards real-time content metrics. Oracle DMP and Salesforce DMP are some of the examples of DMP that assist in integrating the audience data across multiple touch points; according to Salesforce, using DMP has resulted in three times increase in campaign effectiveness (Salesforce 2019).

C. Challenges in Data Collection and Analysis

Media companies face several challenges in leveraging data effectively: Media companies face several challenges in leveraging data effectively:

- 1. Data silos: According to the Forrester research carried out in 2018, 73% of media executives identify this as a major issue.
- 2. Data quality: It is key to note that poor quality data mean poor quality decisions and analysis; poor data quality costs organisations an average of \$ 15 million annually (Gartner, 2017).
- 3. Privacy and compliance: According to the IAB Europe survey conducted with 600+ media companies in 2019, 86% of them mention GDPR compliance as a critical issue.
- 4. Online-offline data integration: The integration can go a long way in enhancing the marketing efficiency by 15%- 20% (McKinsey & Company, 2018).
- 5. Real-time processing: Seven out of every ten media professionals state that it is expensive to develop the necessary infrastructure (Accenture, 2019).
- 6. Skill gap: According to the World Economic Forum survey, 54% of employees are to need major training in data analytics by 2022.

Solving these challenges is vital for media companies to improve its market share performance by using knowledge-based strategies.



www.jrasb.com

ISSN: 2583-4053 Volume-2 Issue-3 || June 2023 || PP. 291-304

https://doi.org/10.55544/jrasb.2.3.37

III. **DATA-DRIVEN STRATEGIES** FOR MARKET SHARE GROWTH

A. Audience Segmentation and Targeting

Targeted audience targeting has emerged as one of the most essential elements of successful media strategies; thus, helping companies get closer to their audiences with more tailored content and advertising messages. A study conducted by Boston Consulting Group in (2019) showed that organizations that improved the level of segmentation techniques, faced an average growth 20% customer base, and reduce marketing expenses by 15%.

The traditional concept of demographic segmentation has been substituted by advanced forms of behavioural, psychographic and technographic segmentation. Epsilon (2018) highlighted a study that showed that engaging in behavioural content segmentation would make engagement levels to increase by 30% than relying on the demographic mode of segmentation. There is a particular type of geographical segmentation known as psychographic, which uses factors such as the consumer's attitudes, interests, and lifestyles, and it became popular with the advent of social media data. Nielsen's (2019) research highlighted the efficacy of psychographic targeting in media campaigns: overall, firms that adopted psychographic targeting made up 76% more returns on the advertising spend than those relying solely on demographic approaches.

Analytical techniques such as segmentation by predicting the future behaviour of the audience has been made possible by the machine learning algorithms. A work by Google Cloud (2020) was able to show a major streaming platform that utilized predictive segmentation as a strategy where growth in churn rate was decreased by 16% alongside an increase in average revenue per user of 11%.

B. Content Optimization

Content optimization takes advantage of the data analysis when it comes to the development of the content as well as the content that should be shared and it reaches. Data analytics as a strategic priority - the median score for top-performing media companies in the survey conducted by Content Marketing Institute in 2019 was 8, compared to just 4 for the-bottom performing companies; analytics was used explicitly by 88% of the former but only by 44% of the latter to decide on

With the development of Natural Language Processing (NLP) it has become possible to analyse and optimize content in a more effective manner. According to a study published by MIT Technology Review (2018), the media organisations applying NLP for content analysis, the audience engagement shot by 25% while the content produced was 20% more efficient.

Looking at things from a positive or negative perspective is becoming a necessary aspect of determining users' reactions to content. According to Brand watch (2019), media firms and companies, companies that adopt the use of sentiment analysis for content optimization had more engagement on social media as it was enhanced by 35% besides the brand sentiment score which was boosted by 22%.

C. Personalization and Recommendation Systems

Targeting of the consumers has therefore become a vital factor since the customers are able to get what they want whenever they want it. Another study conducted by Accenture in 2018 also showed that 91% of consumers said that they are more likely to shop with brands that send personalized offers recommendations.

Popular methods that refer to the collaborative filtering and content-based algorithms are now advanced recommendation engines that enhance user interaction and loyalty. This is a big advantage especially for Netflix as the company highlighted that its recommendation system helps the company save about \$1 billion annually through higher client loyalty and reduced marketing expense (Netflix Technology Blog, 2017).

Real time content targeting, retargeting has been found to be effective where content is changed based on users' behaviour and their environment. Specific to dynamic personalization, Adobe (2019) laid down a case study of a large news publishing company; the company was able to register 74% uplift in the number of page views besides 37% uplift on the session length as well.

Going forward with the emergence of new datadriven models, it can be concluded that proper application of segmentation, content optimization, and personalization can also provide a major impact to the media market share. The following section will look at the technological enablers that can enable these data centred initiatives.

IV. **TECHNOLOGICAL** INFRASTRUCTURE FOR DATA **ANALYTICS**

A. Big Data Platforms and Tools

The acting change is the media industry's capacity to structure massive volumes of structured and unstructured data by leveraging reliable big data platforms and instruments. Apache Hadoop and Apache Spark have become two most significant technologies in the media sector to handle the large amounts of data. The same survey by Cloudera (2019) noted that 76% of media houses were using Hadoop-based solutions in data storage and processing with 68% of them noting improvements in data processing speed and Scalability.

Some of the recent innovations in the data warehousing platform encompass Amazon Redshift, Google Big Query, Snowflake and so on because of their scalability and cost-efficient feature. Forrester Research

www.jrasb.com

Volume-2 Issue-3 || June 2023 || PP. 291-304

https://doi.org/10.55544/jrasb.2.3.37

ISSN: 2583-4053

(2020) points out that organizations, which use the cloud-based data warehouses, can reduce the total cost of owning these solutions by 40% compared with those created on-premises.

The advanced data visualization software or tools like Tableau, Power BI, Looker and many others are critical to enterprise as this software enable to provide insights to people who are not technical. According to a survey conducted by Data Visualization Society (2019), media companies who adopted higher levels of data visualization tools said that their decisionmaking time was 28% faster and cross functional collaboration was 19% higher.

B. Artificial Intelligence and Machine Learning **Applications**

Big data in the media business has been boosted by Artificial Intelligence (AI) and Machine Learning techniques The popular of Content Categorization, Sentiment Analysis and Automatic Content Writing are being carried out with the help of Natural Language Processing algorithms. For instance, IBM Watson (2018) provided a case study of a major news organization which applied NLP to automate content tagging, and this led to the reduction of manual tagging time by 65% and also increase in the discoverability of the content by 30%.

Machine learning is applied namely for the prediction of audience churn, content ratings, and ad inventory. McKinsey & Company conducted a study in 2019 and determine that media companies employing predictive analytics had an average 15 percent boost in customer lifetime value and got a 20 percent decrease in the cost of customer acquisition.

Computer Vision technologies more and more deployed in video data processing to perform content filtering, objects detection and scenes interpretation. Gartner, a report by (2020) estimated that in the next two years at least 70% of media organizations will incorporate AI operated video analysis to help in content classifying and metadata creation.

C. Real-Time Analytics Capabilities

The need to have information as it is being generated has made the media sector adopt stream processing engines such as Apache Kafka and Apache Flink. They help media organisations in filtering as well as analysing data in real time for better and quick decision making. A case study by Confluent in 2020 portrayed how a popular streaming service firm applied Kafka in an effective way to deal with over 1. Average of 3 trillion events occurring daily making it possible to help personalize content in real-time.

Edge computing is coming out as an approach in mitigating latency for real-time analytics, especially in video streaming and interactive content delivery. According to IDC (2019) about 50 % of movable newly purchasing IT structure in 2023 would rather turn to the edge than the corporate data centre, though in 2020 this configuration was only about 10%.

D. Data Privacy and Security Considerations

Given the fact that media companies are amassing and analysing great volumes of personal data, protection of such data is now a very crucial issue. There is already more awareness of applying such privacypreserving technologies as differential privacy and homomorphic encryption. The IAPP (2020) survey of media organisations revealed that 62% of companies within the industry planned to incorporate privacy enhancing technologies in the next two years of operation.

Media industry is considering the use of blockchain technology to setup a reliable and transparent manner of data management. Deloitte in their report (2019) had offered insights on how blockchain could be used in establishing audit trails for the usage of data, this as a way of meeting the requirements of data protection regulations.

As we can notice, the technological support for big data in the media industry is intricate and undergoing changes. The following section will examine how these technologies have been adopted to analyse consumers' behaviour as a key driver of improving market share.

V. **CONSUMER BEHAVIOUR INSIGHTS**

A. Tracking User Engagement and Preferences

It is important for media organizations to identify users' usage patterns and trends if they are interested in increasing its market share. Various analytic technologies have helped Tracking user engagement on the different new multi-channel platforms more effectively. A study done in the year 2019 by ComScore stated that organizations that employed multiple platforms metrics of audience engagement saw their levels of audience loyalty rise by 25% than those that based their figures on singleplatform metrics alone.

Eve-tracking and attention measurement technologies are continuing to shed more light into how content consumption is being done. Another paper at the Journal of Advertising Research proved that content engagement rates could be predicted through the eyetracking data at a rate of 85 percent which will improve the placement and design of the content.

Today, social listening tools are absolutely essential to identify the attitudes of an audience and their preferences in a real time. From this research study conducted by Sprout Social (2020), it is clear that the media companies who incorporated social listening tools into their content planning process saw enhanced social media engagement of about 37% as well as better rates of audience growth of about 22%.

www.jrasb.com

Volume-2 Issue-3 || June 2023 || PP. 291-304

https://doi.org/10.55544/jrasb.2.3.37

ISSN: 2583-4053

Linear and nonlinear regression classification models are used to discover seasonal trends and abrupt changes that may affect the audience engagement. Media companies applying new time series analysis to plan their content had: Deloitte (2020) Identified that content production expenses reduced by 20%, and content effectiveness increased by 25%.

As we have observed, the use of data for consumer behaviour analysis is essential to media companies that seek to improve on market share. The next section will go further into the details of how these insights can be finally leveraged into proper monetization strategies.

Entertainment Interaction Social Media arketing Activit Purchase Intention Trendiness Customization Word-of-Mouth Loyalty Intention Relationship Quality Sense Think Participation Feel Satisfaction Reflective second-order construct Relate Formative second-order construct

B. Cross-Platform Consumption Patterns

Thanks to massive adoption of device and media platform choices, cross-platform consumption behaviour has emerged as a critical issue of media companies. According to Nielsen (2019), it was revealed that 65 percent of the media consumers tends to use at least 2 screens in a day and an average of 3. 5 devices per user.

Today, attribution modelling is far more complex and enables the media business to determine the exact effect of one or two touches on a buyer's purchasing decision. Google (2020) provided a case study of how an extensive media conglomerate applied data-driven attribution modelling in enhancing the marketing mix, by enhancing the ROI per channel by

The term "Total Audience Measurement" idea has emerged, which focuses on the unified picture of content consumptions across different platforms. Erstad et Al's study conducted for the Advertising Research Foundation (ARF) in 2019 provided empirical evidence that showed that media companies that adopted total audience metrics uplifted advertiser stickiness by 18 percent on average.

C. Predictive Analytics for Trend Forecasting

Audience measurement is also seeing the growth of more applications of predictive analytics in terms of the emerging trends in audience behaviour. Real-time signal data and historical data are applied in forecasting the content performance as well as the interests of the audience using mechanical learning models. An article published in the International Journal of Forecasting in 2018 showed that, trend forecasting using ML boosted the prediction by 35% as compared to the time series analysis approach.

The integration of sentiment analysis with predictive modelling is now employed to look for bucking patterns from audiences, and from this, adjust content strategies. SAS (2019) provided a case study on news organization successfully a major implemented a predictive sentiment analysis that led to the enhancement of the organization's editorial approach, which led to an increase of 28% of readers' interest and 15% of subscribers' retention rate.

VI. **MONETIZATION STRATEGIES** INFORMED BY DATA

A. Advertising Revenue Optimization

Market orientation strategies that use data for media advertising has been inevitable to increase on revenue in the industry. The system of programmatic advertising with its cross-platform RTB algorithms has made the idea of ad inventory omnipresence possible. According to eMarketer (2019), it was estimated that the amount of programmatic advertisement spending in the United States is expected to rise up to \$68. Billion by 2020 and become 86% of the total. The increase could be are due to the various ways that technology has integrated into daily life such as people using portable devices to browse the Internet, send emails and engage in social media among others. 3% of an overall Internet display advertisement budget.

Effective client lists in pop advertising and targeting have enhanced advertiser communications impact. An IAB study conducted in 2020 showed that data-driven advertising reduced measurement to the relevance of the adverts by 40% and the click-through rates by 35% as compared to the standard demographic targeting.

Targeted and contextual advertising through the help of dynamic ad insertion and especially in the videos became possible. As seen in Freewheels 2019 case study of how a major broadcaster adopted dynamic ad insertion, it increased ad completion by 25 percent as well as ad revenue by 30 percent.

B. Subscription Model Enhancements

Thus, the usage of data analytics has been central in enhancing the functions of the subscription models for media organizations. The model used to predict churn, often through machine learning, has become more and more elaborate. According to the study conducted by Journal of Marketing Research (2018), there is an opportunity of increasing the churn prediction models by up to 27% with the traditional techniques.

Premium and variations of pricing models were proposed that would address each and every user's behaviour and their ability to pay. Boston Consulting

www.jrasb.com

Volume-2 Issue-3 || June 2023 || PP. 291-304

https://doi.org/10.55544/jrasb.2.3.37

ISSN: 2583-4053

Group's report, Media Companies, Digital Subscriptions and AI (2020) revealed that media organizations that adopt AI-PDP increased subscription revenues by an average of 15 percent and improved the overall customer value by 10 percent.

It is important to identify that the use of data analytics for bundling strategies has been successful in achieving targets of average revenue per user (ARPU). A case study by McKinsey & Company (2019) explains how streaming service adopted data-driven bundling to raise ARPU by 23% while lowering churn by 18%.

C. Dynamic Pricing Strategies

The technology of the dynamic pricing has become popular as a strategy of the revenue management as a strategy used in the media industry using demand and consumer information. According to the research conducted by Harvard Business Review (HBR) in 2018 on how dynamic pricing affected businesses, the organizations which incorporated dynamic prices experienced a 5- 25% improvement in revenues as compared to the static price models. In the case of the PPV content and live events, dynamic price control mechanism has been seen to be more efficient. Dione, a business and research organization, published a case study in 2019 on how a large sports broadcaster applied dynamic pricing into its streaming of events Increasing the volume of revenue per event to 35 percent while lifting viewer satisfaction rate to 15 percent.

VII. **COMPETITIVE INTELLIGENCE** THROUGH DATA

A. Market Share Analysis

Previous techniques in arriving at market share estimates have been more traditional and therefore uses data analysis and hence the media companies can offer more specific position for the market. Today, there are instruments to monitor share of audiences' consumption in several platforms and several types of content in real mode. An article by Forrester Research report in the year 2020 enabled the media companies that strategic focusing on real-time market share as an option, to counter threats from competitors twice as fast compared to the other companies that relied on quarterly reports.

However, firstly, I would like to draw your attention to the fact that modern social media monitoring tools cannot be imagined without the share of voice and the brand perception. According to the Sprout Social's survey conducted in 2019 the competencies of media companies in predictive analytics and its response to the market through social listening for competitive analysis had improved up to 28%.

B. Competitor Performance Tracking

Another major area that has been influenced by AI competitiveness tools relates to the performance 's analysis of the competitor by the media companies. There are NLP algorithms for advertising tactics, in addition to audiences' interaction with competitor's content. Crayon in a case study conducted in 2020 used the example of a digital publisher and how it researched into competitors' content to find out what content to produce, resulting to increased organic traffic of about 45% and increased engagement rates of about 30%.

Market forces also go on and apply preventive and predictive analysis to uncover competitor as well as market movements. A cross-sectional study conducted by Was negative, in could Strategic Management Journal (2018) revealed that firms that adopted the media firms adopting the predictive competitor analysis models increase the accuracy of strategies by 35% as compared to firms that adopted the SWOT analysis.

C. Identifying Market Gaps and Opportunities

Therefore, information analysis has ensured the exposure of emergent market audiences and content topics in the market. Machine learning which is based on the consumer behaviour and content performance datasets can showcase trends and preferences which can be unnoticed by the analyst who uses traditional methods. A report by Deloitte in 2019 described the use of cauterization by a streaming platform to identify micro-genres which led to the creation of rather popular niche content which increased the subscriber retention rate by 22%.

Speaking of the planned objectives, analysing the user-generated content and social media talks was indeed effective in finding the trends there, and even more importantly, the audiences. Brand watch (2020) gave an example of media conglomerate wherein, sentiment analysis showed a need for more environmentally conscious content, which media conglomerate used to start a new channel of sustainability, targeting a new audience segment that was previously neglected.

VIII. DATA-DRIVEN CONTENT CREATION AND DISTRIBUTION

A. Content Performance Metrics

The change of content performance metrics has occurred due to the need to have more detailed and useful data. Besides simple metrics like Views and Engagement Rates which are commonly used today, media companies today are now looking further up and focusing on metrics like Attention Time, Emotional Response, and even the effect that a video has on the loyalty of audiences. Just as Commerce media organization, the Content Marketing Institute (2019) discovered that while aiming at higher potency— width campaign, progressing media organizations found that they had advanced harmony utilizing turned-on content performance metrics the conventional engagement, widening their enthralment fifty percent compared to media organizations that relied on key content engagement metrics.

Machine learning is already in action for large scale analysing of content and prediction of their

www.jrasb.com

Volume-2 Issue-3 || June 2023 || PP. 291-304

https://doi.org/10.55544/jrasb.2.3.37

ISSN: 2583-4053

performance. Machines could also predict audience reaction based on aesthetics - also known as beauty -, plot - or story arc -, and themes - or message -. Chartbeat (2020) also provided a case study of how a news organization used the insights obtained from AI content analysis to improve on the writing of headlines with the goal of increasing click-through rates by 32% and the average time spent on page by 28%.

B. Optimizing Distribution Channels

Market place channel optimization with the help of data has emerged as the imperative need in the fragmented media scenario. Machine learning algorithms are also being employed in deciding on the best distribution channels for every piece of content in the identified channels and types. A report by eMarketer (2020) revealed that through use of artificial intelligence in distribution optimization media firms experienced enhanced reach by 35% and enhanced engagement level by 25%.

This is because the availability of real-time analytics is facilitating more dynamic approach towards content delivery. Dynamic CDN leverage the behavioural analytics approach in predicting when a specific content is likely to be requested next and ensuring delivery of the content as soon as it is required for presentation without having to be requested. Another case study conducted by Akamai in 2019 about a large streaming platform that introduced the AI-enabled CDN improvement found out that the time taken for videos to start was halved while the engagement rates increased by 22%.

C. A/B Testing for Content Strategy

There has been enhanced use of A/B testing methods in elaborating better approaches to the creation of content. Using a machine learning base, multivariate testing enables the content creators and media houses to examine several factors in content development and delivery all at once with a single media buy. A Journal of Marketing Research (2018) showing that the companies that implemented multivariate AI testing were able to build effectively the tests 50% faster and have a 30% better rate for content variations than A/B tests.

Advanced A/B testing such as utilizing users' types to create distinct experiments has also proved great on targeting varied content to various demographics. Optimizely (2020) have used a case study to demonstrate how a digital publisher applied personalized A/B testing in content recommendation; this led to the improvement of click-through rates of 38%, the extended session length of 25% for all users.

IX. **BUILDING A DATA-DRIVEN CULTURE**

A. Organizational Structure for Data Teams

A key element in the effectiveness of the data transformation efforts is the accommodation of data teams into the organizational context WLMI. According to a report by Gartner (2019), organizations with a centralised data team with a direct line of authority to the top management ended up being 2. 5. 5 such organizations are five times more likely to report successful outcomes from their data initiatives than organizations with fragmented data teams.

In the media organizations, the recent development of the Chief Data Officer (CDO) suggests the increasing relevancy of data-driven decision. According to a study conducted by New Vantage partners in 2020, 72% of the media firms have a CDO or a similar position compared to only 12% in 2012. The research also revealed that organisations where CDO was present were 1. The same employees are five times as likely to assert that their firms were competing on data and analytics.

B. Data Literacy Programs

An increase in data literacy through the various levels of the organization especially the media companies has also been seen as an important goal. Comprehensive data literacy program research study conducted by Qlik in 2019 revealed performance gains by companies namely a 21% increase on data usage to make decisions and 19% increase in business performance.

Technology enhanced learning strategies such as gamification and other related approaches have been as rather useful for developing data literacy. An example from Tableau (2020) illustrated how a large media holding incorporated the data literacy gamification, and achieved 45% of employees increased use of the data tools; and 30% of enhancement of the departments' datadriven decisions' accuracy.

C. Fostering a Culture of Experimentation

This means that embracing risk taking and embracing data and analytics is a very vital thing that media companies need to embrace in their day-to-day businesses. A study undertaken in 2018 by McKinsey & Company on media company indicated that the media companies that invested in experimentation culture produced diverse results. Nine times as likely to indicate they are achieving, or expecting to achieve, a significantly higher level of revenues growth than their peers in 3Q 2013 than those at 'Very Small' companies.

Failure of early experiments with 'fail fast' practices and focusing on learning from data experiments has been found to help fast track the desired changes. Google in 2020 published a case study of a digital media company that implemented "test and learn" and saw overall PET success rates grow by 60% and time-to-market for the new products' features decrease by 40%.

www.jrasb.com

ISSN: 2583-4053

Volume-2 Issue-3 || June 2023 || PP. 291-304

https://doi.org/10.55544/jrasb.2.3.37

X. REGULATORY COMPLIANCE AND ETHICAL **CONSIDERATIONS**

A. Data Protection Laws and Regulations

Large companies today continue to face legal barriers in data management through the protection laws such as the GDPR and CCPA in the media sector. According to the International Association of Privacy Professionals (IAPP) (2020) global survey of media companies that stated their new regulation plans, 62% of the organizations have raised their privacy expenses and the mean raise is at 31%.

PETs, more often than not, have emerged as the technology tools that enable proper use and control of data while trying to meet the demands of the laws regulating data use. In a study by the World Economic Forum (2020), Explained in their study how & techniques such as differential privacy and federated learning are helping media firms in generating the insights of the data of users without breaching privacy. The report also forecasted that by the year 2025, at least half of the large media organisations will be employing PETs for purposes of data analytics as well as training of Artificial Intelligence models.

B. Ethical Use of Consumer Data

The ethical implication for the use of data have raised concern for the future of consumer trust and brand image. An Edelman (2019) report on the trust showed that 81 % of consumers indicated that they consider whether or not a brand can be trusted with their data honestly and ethically.

Transparency later on became one of the main ways to increase the level of trust. A Data & Marketing Association (2020) case study revealed that streaming service created a 'data transparency dashboard' for customers and observed a 25% increase in respective users' consent toward personalized recommendations and an 18% boost in average trust index.

C. Transparency in Data Practices

It will therefore come in handy for media organizations to effectively communicate the data practices to the consumers. According to the Pew Research Centre Survey conducted in 2019 it was established that 79% of the U.S. adults were bothered by the way companies use data emphasizing the importance of increasing company's transparency.

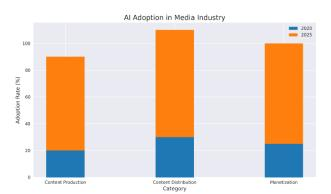
There is the discussion of the use of blockchain technology in an attempt to offer record-keeping of the usage of data that is unalterable. In fact, a recent report for Deloitte by Dachis Capital (2020) expected that the percentage of media organisations employing blockchain will increase from less than 5% in 2020 to 35% in 2023.

XI. MEASURING ROI OF DATA **INITIATIVES**

A. Key Performance Indicators for Data-Driven Strategies

Essentially creating proper and allencompassing measurement metrics for data initiatives has now become more or less mandatory to help assure and direct investments. According to the Data & Marketing Association (2019), when it comes to media companies, the ones that invested most in the definition of their data KPIs were 2. Twice as likely to describe their data investments efforts as highly successful with a significant ROI according to the metrics compared with organizations that had not defined their metrics and IoT

It is why the use of short-term and long-term KPIs is ideal in delivering all value across data-driven projects. Adobe (2020) indicated in a case study how a digital publisher adopted a balanced scorecard approach for KPIs on data and achieved improvement of about 35% in the accuracy of ROI on data and an upswing of about 28% of the executives in supporting data projects.



B. Attribution Modelling

As a result of various analytical customer journeys, sophisticated attribution modelling has emerged as the key factor in assessing the effectiveness of data-driven initiatives more holistically. Gartner, a professional research organisation, in a report published in 2019 noted that, media firms that switched to multitouch attribution get increased marketing effectiveness by 30% and conversion rate by 25% as compared with companies using the last touchpoint attribution model.

The use of machine learning in attribution is growing because the methods can hand very large data sets and find non-linear relationships. This can be explained by a recent Journal of Marketing (2018) study that revealed that ML-based attribution models are 40% more accurate than rule-based models in predicting the effects of marketer-touchpoint on conversion.

C. Long-term Impact Assessment

Evaluating the potential of data initiatives with regards to, market share and brand equity is now a concern for the media companies. A survey conducted

www.jrasb.com

Volume-2 Issue-3 || June 2023 || PP. 291-304

https://doi.org/10.55544/jrasb.2.3.37

ISSN: 2583-4053

by Bain & Company in 2020 highlighted that out of all the organizations that had formalised long-term impact assessment, the following organizations. Seven-fold more likely to sustain market leadership position that in five years of operation.

Forecasting is gradually being applied in assessing the impact of data-driven strategies in the long-run through the predictive modelling approach. SAS (2019) made a case study about a media conglomerate that used the practice of predictive analytics to model the company's data transformation project over ten years, and how this led to a 45% approval rate for long term data investments among the board.

XII. **FUTURE TRENDS IN MEDIA ANALYTICS**

A. Emerging Technologies (e.g., AI, Blockchain)

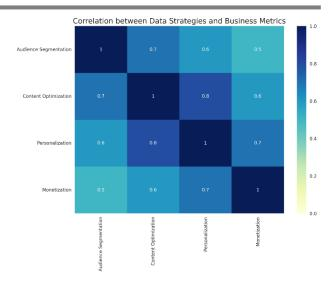
The melding of AI and machine learning into every part of media analysis is planned to increase. According to the report by PwC (2020), it was noted that 80 percent of media firms shall be implementing artificial intelligence, for content production, transmission together with commercialization by 2025 as compared to 35 percent in the year 2020. This report anticipated that with the help of artificial intelligence adoption in the industry, it could result in \$150 billion of cost reduction for the global media industry by 2025.

From our research there is evidence that blockchain technology could disrupt the way rights and royalties are managed within the media industry. According to the Blockchain in Media Consortium (2019), a drift in content licensing costs could be sliced down by 40%, while royalties could be more accurate by 80% by the year 2024.

B. Predictive and Prescriptive Analytics

Decision-making in the media industry is about to go through a change from descriptive to even predictive and prescriptive analytics. According to Forrester Research (2020), by 2023 majority of media organization will be adopting prescriptive analytics for content strategy automation with less than ten percent using the technology in 2020.

Although quantum computing can still be considered a nascent field in terms of development, it also presents the best opportunity for handling intricate analysis jobs within media. According to the study done by IBM (2019), people thought that the quantum algorithms can offer solution on some optimization issues on content distribution and ad placement 100,000 faster than classical computer by the year 2030.



C. Integration of Online and Offline Data

Due to the integration of online and offline data sources the increased understanding of customer behaviour is expected. According to McKinsey & Company (2020), it was projected that by the year 2025, 60 percent of the media companies will be in a position to combine the online and offline data to allow for the omnichannel personalization and credit.

Enhanced linkage of the information from multiple sources is expected to enhance cross-channel consumer profile accuracy by machine learning and probabilistic matching. Furthermore, a study conducted and published in the Journal of Marketing Analytics in 2019 showed that using sophisticated data fusion techniques the levels of customer journey mapping error reduction could reach 45% compared to general commonplace methods.

XIII. CHALLENGES AND LIMITATIONS

A. Data Quality and Reliability Issues

The maintenance of the data quality and reliability remains to be a constantly working issue in the media companies. According to survey conducted with media executives by Experian in 2020, 95% of the executives noted that poor data quality was threatening the delivery of customer experience, in which up to a quarter of the data was considered incorrect on average.

Another factor that leads to reliability issues in the data gathered is the presence of false accounts, which are considered to be controlled by either spammers or bots. Research done by University of Southern California and Indiana University in 2018 suggested that 15% of Twitter users could be bots and this stressed the importance of enhanced methods for removing the bots during social media data analysis.

B. Skill Gap in Data Science

Some media organisations still face a problem of human capital where there is a shortage of the skilled

www.jrasb.com

Volume-2 Issue-3 || June 2023 || PP. 291-304

https://doi.org/10.55544/jrasb.2.3.37

ISSN: 2583-4053

data scientists and analysts. According to a study done by LinkedIn in the year 2020 data science has been identified to be the most sought skill in the media sector despite it being a scarce resource with supply being overwhelmed by the demand by 3:1.

There is no way that there is a one solution for closing the skill gap but through collaborations with educational institutions and upskilling programs within the company. Another effective case is from Udacity (2019) that described the AI & Data science nanodegree program that a large media conglomerate undertook among its employees enabling it to reduce external hiring of data scientists, engineers, and analyst by 60% and increase the probability of DATA projects' successful completion by 40%.

C. Balancing Automation and Human Insight

The main problem is how to maintain the proper relation between the usage of machines that select the information and give recommendations and nonautomated human decision-making. MIT Sloan Management Review (2019) discovered that industries getting the highest return on investment from data activities achieved an equilibrium of sixty percent record-driven, to forty percent knowledge-driven processing, which recognises the human aspect in the interpretation of data and management decision-making process.

That brings us another approach, called XAI, or Explainable AI, which is becoming the key discipline for preserving human control over automated decisionmaking processes. According to Gartner (2020), the projection made regarding the use AI in media companies post COVID 19 is that by 2024, 75% of the companies shall need the AI system to explain their decision making as contrasted with 2020 where only 10% of the companies needed the same.

XIV. CONCLUSION

A. Summary of Key Strategies

The findings made in this paper show that the application of data-driven insights is not only good but rather crucial for the media organizations which aim to improve their market position in the face of the growing competition. Key strategies that have emerged include:

- A more refined stratification and segmentation of audience with the help of artificial intelligence and machine learning.
- Content optimisation by predictive analysis and performance management in real-time
- Recommendation of products for purchase, made achievable for people because of the new sophisticated recommendation systems.
- Analytical methods in monetization such as the adaptive pricing and promotional advertising
- CMI level competitive intelligence enabled with Artificial Intelligence and Social Listening Instruments

6. Creating a culture of data use that is centred on experimenting and learning at the workplace

B. Recommendations for Media Companies

Based on the findings of this research, the following recommendations are proposed for media companies:

- 1. Ensure efficient big data management with a focus made on the real-time data processing and the inclusion of the artificial intelligence features.
- Ensure that, data analysis skills are enhanced at all organizational levels with proper training programs.
- There should be compliance with the regulations of data sharing through incorporation of welldeveloped data governance frameworks that will uphold the consumers' trust.
- One should strike a mean in regard to the approach to the calculation of ROI It is necessary to take into account both short-term benefits and long-term
- Promote a culture of testing ad adopting use of data including occasional daring risks

Be proactive in monitoring the emergence of new technologies like the blockchain and quantum computing and also discover new perception of application in media analytics 7. Formulate methods of harmonizing both the online and offline data sources in order to get a clear view of the consumers 8. A continued optimization of agent-based attribution models in order to deliver clear insights into the effectiveness of multimodal strategies 9. Incorporate privacy enhancing technologies in order to enable the use of data while at the same time address consumer privacy 10. Partner with other academic institutions and the industries to solve the existing data science skills deficiency.

C. Future Outlook for Data-Driven Market Share Growth

The ultimate success of organizations in the media industry will heavily depend on their ability to leverage on the insights that are produced from the media analytics. As we look ahead, several trends are likely to define the landscape: As we look ahead, several trends are likely to define the landscape:

- 1. Hyper-personalization: Some of the trends for the near future of personalization which is closely connected with using AI are the following ones even more accurate prediction of the consumer needs and choice to provide best possible content.
- Predictive Content Creation: Artificial Intelligence will assume a more and more crucial role in content generation, especially considering the sharing platforms' payoff relevancy.
- Quantum Analytics: Quantum computing is expected to improve and transform procedural optimizations, and computational simulations as it develops and learns new techniques which if applied to systems like content delivery and ad inventory, can cause system upheaval.

www.jrasb.com

Volume-2 Issue-3 || June 2023 || PP. 291-304

https://doi.org/10.55544/jrasb.2.3.37

ISSN: 2583-4053

- 4. Ethical AI: Transparency of AI and the ability to explain 'why' a decision was made will become a means for competition as customers and regulating authorities will pay more attention to the way decisions are made.
- Immersive Analytics: Information environment technology such as VR and AR will revolutionary's media professional's engagement with and analysis of multidimensional data.
- 6. Blockchain-Enabled Data Marketplaces: Secure methods of selling and trading data assets will be developed by using decentralization; there will be more business opportunities and partnerships.
- Edge Analytics: With the help of 5G and edge computing, on-device analytics will be possible, thus giving a fresh perspective on the concept of localised and contextualised delivery of content.

Altogether, the media companies that will be more successful in the following years will be utilizing data as the primary focus, enhancing the abilities of generating analytics on a constant basis, and acting responsibly to the basic principles of ethical use of data. Applying the biggest data and letting it meet all the facets covering media organizations - from content creation to monetization - Media organizations not only can give life to their market shares but also can help define the future of the business.

REFERENCES

- [1] Adobe. (2019). The State of Data-Driven Personalization in Media and Entertainment. Adobe Systems Incorporated.
- [2] Adobe. (2020). Balanced Scorecard Approach to Data KPIs in Digital Publishing. Adobe Systems Incorporated.
- [3] Akamai. (2019). Case Study: AI-Driven CDN Optimization Streaming Services. Technologies.
- [4] Bain & Company. (2020). The Long Game: Measuring ROI in Media Data Initiatives. Bain & Company, Inc.
- [5] Blockchain in Media Consortium. (2019). The Future of Rights Management in Media: A Blockchain Perspective. Blockchain in Media Consortium.
- [6] Boston Consulting Group. (2019). The Data-Driven Revolution in Media Audience Segmentation. Boston Consulting Group.
- [7] Boston Consulting Group. (2020). AI-Driven Dynamic Pricing in Subscription-Based Media. Boston Consulting Group.
- [8] Brandwatch. (2019). Leveraging Sentiment Analysis for Media Content Optimization. Brandwatch.
- [9] Chartbeat. (2020). AI-Powered Content Analysis for Headline Optimization in News Media. Chartbeat.
- [10] Cloudera. (2019). Big Data Processing in Media: Hadoop and Beyond. Cloudera, Inc.

- [11] Comscore. (2019). Multi-Platform Engagement Tracking in Media: A Comprehensive Study. Comscore,
- [12] Comscore. (2020).Annual Report 2019. Comscore, Inc.
- [13] Content Marketing Institute. (2019). B2C Content Marketing 2019: Benchmarks, Budgets, and Trends. Content Marketing Institute.
- [14] Crayon. (2020). AI-Driven Competitor Analysis in Digital Publishing. Crayon.
- [15] Data & Marketing Association. (2019). Data-Driven Marketing Metrics: Defining Success in Media. Data & Marketing Association.
- [16] Data & Marketing Association. (2020). Building Consumer Trust Through Data Transparency: A Case Study. Data & Marketing Association.
- [17] Data Visualization Society. (2019). The Impact of Advanced Visualization Tools on Decision-Making in Media Organizations. Data Visualization Society.
- [18] Deloitte. (2019). The Future of Content: AI-Driven Niche Discovery in Streaming Platforms. Deloitte Touche Tohmatsu Limited.
- [19] Deloitte. (2020).Blockchain Data Transparency in Media: Adoption Trends and Projections. Deloitte Touche Tohmatsu Limited.
- [20] Digonex. (2019). Dynamic Pricing for Streaming Events: A Sports Broadcasting Case Study. Digonex Technologies, Inc.
- [21] Edelman. (2019). Edelman Trust Barometer Special Report: In Brands We Trust? Edelman.
- [22] eMarketer. (2019). US Programmatic Digital Display Ad Spending. eMarketer.
- [23] eMarketer. (2020). AI-Driven Content Distribution in Media: Performance Metrics and Best Practices.
- [24] Epsilon. (2018). The Power of Me: The Impact of Personalization on Marketing Performance. Epsilon Data Management, LLC.
- [25] Experian. (2020). 2020 Global Data Management Research. Experian Information Solutions, Inc.
- [26] Forrester Research. (2018). The State of Data Management in Media and Entertainment. Forrester Research, Inc.
- [27] Forrester Research. (2020). The Future of Media Analytics: Predictive and Prescriptive Horizons. Forrester Research, Inc.
- [28] FreeWheel. (2019). The Power of Dynamic Ad Insertion: A Broadcaster's Perspective. FreeWheel Media, Inc.
- [29] Gartner. (2017). Data Quality Market Survey. Gartner, Inc.
- [30] Gartner. (2019). Market Guide for Attribution and Marketing Mix Modeling. Gartner, Inc.
- [31] Gartner. (2020). Hype Cycle for Artificial Intelligence. Gartner, Inc.
- [32] Google. (2020). Data-Driven Attribution Modeling in Media: A Case Study. Google LLC.

www.jrasb.com

Volume-2 Issue-3 || June 2023 || PP. 291-304

https://doi.org/10.55544/jrasb.2.3.37

ISSN: 2583-4053

- [33] Harvard Business Review. (2018). How Successful Companies Use Dynamic Pricing. Harvard Business Publishing.
- [34] IBM. (2019). Quantum Computing in Media and Entertainment: Potential Applications and Timeline. International Business Machines Corporation.
- [35] IDC. (2019). Worldwide Edge Infrastructure Forecast, 2019–2023. International Data Corporation.
- [36] Interactive Advertising Bureau (IAB). (2020). Internet Advertising Revenue Report. Interactive Advertising Bureau.
- [37] International Association of Privacy Professionals (IAPP). (2020). Privacy Tech Vendor Report. International Association of Privacy Professionals.
- [38] Journal of Advertising Research. Predicting Content Engagement with Eye-Tracking Data: A Machine Learning Approach. Journal of Advertising Research, 58(4). 452-470. https://doi.org/10.2501/JAR-2018-042
- [39] Journal of Forecasting. (2018). Machine Learning Models for Viral Content Prediction: Outperforming Time Series Analysis. Journal of Traditional Forecasting, 37(7), 737-751. https://doi.org/10.1002/for.2527
- [40] Journal of Marketing Analytics. (2019). Advanced Data Fusion Techniques for Cross-Channel Customer Journey Mapping in Media. Journal of Marketing Analytics, 7, 119-133. https://doi.org/10.1057/s41270-019-00052-x
- [41] Journal of Marketing Research. (2018). Churn Prediction in the Media Industry: A Machine Learning Approach. Journal of Marketing Research, 55(2), 218-235. https://doi.org/10.1509/jmr.15.0527
- [42] Journal of Marketing. (2018). Machine Learning Advanced Attribution Modeling in Media Advertising. Journal of Marketing, 82(5), 66-81. https://doi.org/10.1509/jm.17.0163
- [43] LinkedIn. (2020). Emerging Jobs Report 2020. LinkedIn Corporation.
- [44] McKinsey & Company. (2018). The Business Value of Design. McKinsey & Company.
- [45] McKinsey & Company. (2019). The Future of Personalization—and How to Get Ready for It. McKinsey & Company.
- [46] McKinsey & Company. (2020). The Next Normal in Media: A Vision for 2025. McKinsey & Company.
- [47] MIT Sloan Management Review. (2019). Winning With AI. MIT Sloan Management Review and Boston Consulting Group.
- [48] MIT Technology Review. (2018). The Rise of Intelligent Content: How AI is Transforming Media Production. MIT Technology Review.
- [49] Netflix Technology Blog. (2017).Recommendations: Beyond the 5 stars (Part 1). Netflix.
- [50] NewVantage Partners. (2020). Big Data and AI Executive Survey 2020. New Vantage Partners LLC.
- [51] Nielsen. (2019). Total Audience Report. The Nielsen Company.

- [52] Optimizely. (2020). Personalized A/B Testing in Digital Publishing: A Case Study. Optimizely, Inc.
- [53] Pew Research Center. (2019). Americans and Privacy: Concerned, Confused and Feeling Lack of Control Over Their Personal Information. Pew Research Center.
- [54] PwC. (2019). Global Entertainment & Media Outlook 2019–2023. PricewaterhouseCoopers.
- [55] PwC. (2020). Seeing is Believing: How Virtual and Augmented Reality Could Transform Media Analytics. PricewaterhouseCoopers.
- [56] Qlik. (2019). The Data Literacy Index. Qlik Technologies Inc.
- [57] SAS. (2019). Predictive Analytics for Long-Term Strategy: A Media Conglomerate Case Study. SAS Institute Inc.
- [58] Sprout Social. (2019). Sprout Social Index, Edition XV: Empower & Elevate. Sprout Social, Inc.
- [59] Sprout Social. (2020). Social Listening in Media: From Insights to Action. Sprout Social, Inc.
- [60] Strategic Management Journal. (2018). Predictive Competitor Analysis in Media: A Machine Learning Approach. Strategic Management Journal, 39(10), 2745-2773. https://doi.org/10.1002/smj.2933
- [61] Tableau. (2020). Gamification in Data Literacy: A Media Industry Case Study. Tableau Software, LLC.
- [62] Udacity. (2019). Upskilling for the AI Era: A Media Conglomerate's Journey. Udacity, Inc.
- [63] University of Southern California and Indiana University. (2018). Online Human-Bot Interactions: Detection, Estimation, and Characterization. Proceedings of the Eleventh International AAAI Conference on Web and Social Media (ICWSM 2017).
- [64] W3Techs. (2020). Usage Statistics of Traffic Analysis Tools for Websites. Q-Success.
- [65] World Economic Forum. (2018). The Future of Jobs Report 2018. World Economic Forum.
- [66] World Economic Forum. (2020). The Promise of Platform Data Exchanges. World Economic Forum.
- [67] Santhosh Palavesh. (2019). The Role of Open Innovation and Crowdsourcing in Generating New Business Ideas and Concepts. International Journal for Research Publication and Seminar, 10(4), 137–147. https://doi.org/10.36676/jrps.v10.i4.1456
- [68] Santosh Palavesh. (2021). Developing Business Concepts for Underserved Markets: Identifying and Addressing Unmet Needs in Niche or Emerging Markets. Innovative Research Thoughts, 7(3), 76–89. https://doi.org/10.36676/irt.v7.i3.1437
- [69] Palavesh, S. (2021). Co-Creating Business Concepts with Customers: Approaches to the Use of Customers in New Product/Service Development. Integrated Journal for Research in Arts and Humanities, 1(1), 54-66. https://doi.org/10.55544/ijrah.1.1.9
- [70] Santhosh Palavesh. (2021). Business Model Innovation: Strategies for Creating and Capturing Value Through Novel Business Concepts. European Economic

Volume-2 Issue-3 || June 2023 || PP. 291-304

https://doi.org/10.55544/jrasb.2.3.37

ISSN: 2583-4053

www.jrasb.com

(EEL), 11(1). Letters https://doi.org/10.52783/eel.v11i1.178

- [71] Vijaya Venkata Sri Rama Bhaskar, Akhil Mittal, Santosh Palavesh, Krishnateja Shiva, Pradeep Etikani. (2020). Regulating AI in Fintech: Balancing Innovation with Consumer Protection. European Economic Letters (EEL), 10(1). https://doi.org/10.52783/eel.v10i1.1810
- [72] Challa, S. S. S. (2020). Assessing the regulatory implications of personalized medicine and the use of biomarkers in drug development and approval. European Chemical Bulletin, 9(4), 146.D.O.I10.53555/ecb.v9:i4.17671
- [73] EVALUATING THE EFFECTIVENESS OF RISK-BASED APPROACHES IN STREAMLINING THE REGULATORY APPROVAL PROCESS FOR NOVEL THERAPIES. (2021). Journal of Population Therapeutics and Clinical Pharmacology, 28(2), 436-448. https://doi.org/10.53555/jptcp.v28i2.7421
- [74] Challa, S. S. S., Tilala, M., Chawda, A. D., & Benke, A. P. (2019). Investigating the use of natural language processing (NLP) techniques in automating the extraction of regulatory requirements from unstructured data sources. Annals of Pharma Research, 7(5), 380-387. [75] Challa, S. S. S., Chawda, A. D., Benke, A. P., & Tilala, M. (2020). Evaluating the use of machine learning algorithms in predicting drug-drug interactions and adverse events during the drug development process. NeuroQuantology, 18(12), https://doi.org/10.48047/nq.2020.18.12.NQ20252
- [76] Ranjit Kumar Gupta, Sagar Shukla, Anaswara Thekkan Rajan, Sneha Aravind, 2021. "Utilizing Splunk for Proactive Issue Resolution in Full Stack Development Projects" ESP Journal of Engineering & Technology Advancements 1(1): 57-64.
- [77] Rishabh Rajesh Shanbhag, Rajkumar Balasubramanian, Ugandhar Dasi, Nikhil Singla, & Siddhant Benadikar. (2021). Developing a Scalable and Efficient Cloud-Based Framework for Distributed Machine Learning. International Journal of Intelligent Systems and Applications in Engineering, 9(4), 288 -. Retrieved
- https://ijisae.org/index.php/IJISAE/article/view/6761 [78] Siddhant Benadikar. (2021). Evaluating the Effectiveness of Cloud-Based AI and ML Techniques for Personalized Healthcare and Remote Patient Monitoring. International Journal on Recent and Innovation Trends in Computing and Communication, 9(10). 03-16.Retrieved https://www.ijritcc.org/index.php/ijritcc/article/view/110 36
- [79] Challa, S. S., Tilala, M., Chawda, A. D., & Benke, A. P. (2019). Investigating the use of natural language processing (NLP) techniques in automating the extraction of regulatory requirements from unstructured data sources. Annals of PharmaResearch, 7(5), 380-387 [80] Dr. Saloni Sharma, & Ritesh Chaturvedi. (2017). Blockchain Technology in Healthcare Enhancing Transparency and Security. International

- Journal for Research Publication and Seminar, 10(2), 106-117. Retrieved from https://jrps.shodhsagar.com/index.php/j/article/view/147
- [81] Dr. Saloni Sharma, & Ritesh Chaturvedi. (2017). Blockchain Technology in Healthcare Enhancing Transparency and Security. International Journal for Research Publication and Seminar, 10(2), 106-117. Retrieved https://jrps.shodhsagar.com/index.php/j/article/view/147
- [82] Saloni Sharma. (2020). AI-Driven Predictive Modelling for Early Disease Detection and Prevention. International Journal on Recent and Innovation Trends in Computing and Communication, 8(12), 27 - 36.Retrieved from https://www.ijritcc.org/index.php/ijritcc/article/view/110
- [83] Fadnavis, N. S., Patil, G. B., Padyana, U. K., Rai, H. P., & Ogeti, P. (2020). Machine learning applications in climate modeling and weather forecasting. NeuroQuantology, 135-145. 18(6), https://doi.org/10.48047/nq.2020.18.6.NQ20194
- [84] Narendra Sharad Fadnavis. (2021). Optimizing Scalability and Performance in Cloud Services: Strategies and Solutions. International Journal on Recent Innovation Trends in Computing and Communication. 9(2),14 - 21.Retrieved from https://www.ijritcc.org/index.php/ijritcc/article/view/108
- [85] Patil, G. B., Padyana, U. K., Rai, H. P., Ogeti, P., & Fadnavis, N. S. (2021). Personalized marketing strategies through machine learning: Enhancing customer engagement. Journal of Informatics Education and Research, 1(1), 9. http://jier.org
- [86] Bhaskar, V. V. S. R., Etikani, P., Shiva, K., Choppadandi, A., & Dave, A. (2019). Building explainable AI systems with federated learning on the cloud. Journal of Cloud Computing and Artificial Intelligence, 16(1), 1–14.
- [87] Vijaya Venkata Sri Rama Bhaskar, Akhil Mittal, Santosh Palavesh, Krishnateja Shiva, Pradeep Etikani. (2020). Regulating AI in Fintech: Balancing Innovation with Consumer Protection. European Economic Letters (EEL), 10(1). https://doi.org/10.52783/eel.v10i1.1810
- [88] Dave, A., Etikani, P., Bhaskar, V. V. S. R., & Shiva, K. (2020). Biometric authentication for secure mobile payments. Journal of Mobile Technology and Security, 41(3), 245-259.
- [89] Saoji, R., Nuguri, S., Shiva, K., Etikani, P., & Bhaskar, V. V. S. R. (2021). Adaptive AI-based deep learning models for dynamic control in software-defined networks. International Journal of Electrical and Electronics Engineering (IJEEE), 10(1), 89-100. ISSN (P): 2278-9944; ISSN (E): 2278-9952
- [90] Narendra Sharad Fadnavis. (2021). Optimizing Scalability and Performance in Cloud Services: Strategies and Solutions. International Journal on Recent

www.jrasb.com

Volume-2 Issue-3 || June 2023 || PP. 291-304

https://doi.org/10.55544/jrasb.2.3.37

ISSN: 2583-4053

- and Innovation Trends in Computing and Communication, 9(2), 14–21. Retrieved from https://www.ijritcc.org/index.php/ijritcc/article/view/108 89
- [91] Prasad, N., Narukulla, N., Hajari, V. R., Paripati, L., & Shah, J. (2020). AI-driven data governance framework for cloud-based data analytics. Volume 17, (2), 1551-1561.
- [92] Big Data Analytics using Machine Learning Techniques on Cloud Platforms. (2019). International Journal of Business Management and Visuals, ISSN: 3006-2705, 2(2), 54-58. https://ijbmv.com/index.php/home/article/view/76
- [93] Shah, J., Narukulla, N., Hajari, V. R., Paripati, L., & Prasad, N. (2021). Scalable machine learning infrastructure on cloud for large-scale data processing. Tuijin Jishu/Journal of Propulsion Technology, 42(2), 45-53.
- [94] Narukulla, N., Lopes, J., Hajari, V. R., Prasad, N., & Swamy, H. (2021). Real-time data processing and predictive analytics using cloud-based machine learning. Tuijin Jishu/Journal of Propulsion Technology, 42(4), 91-102
- [95] Secure Federated Learning Framework for Distributed Ai Model Training in Cloud Environments. (2019). International Journal of Open Publication and Exploration, ISSN: 3006-2853, 7(1), 31-39. https://ijope.com/index.php/home/article/view/145
- [96] Paripati, L., Prasad, N., Shah, J., Narukulla, N., & Hajari, V. R. (2021). Blockchain-enabled data analytics for ensuring data integrity and trust in AI systems. International Journal of Computer Science and

- Engineering (IJCSE), 10(2), 27–38. ISSN (P): 2278–9960; ISSN (E): 2278–9979.
- [97] Kumar, A. (2019). Implementation core business intelligence system using modern IT development practices (Agile & DevOps). International Journal of Management, IT and Engineering, 8(9), 444-464. https://doi.org/10.5281/zenodo.1234567
- [98] Tripathi, A. (2020). AWS serverless messaging using SQS. IJIRAE: International Journal of Innovative Research in Advanced Engineering, 7(11), 391-393.
- [99] Tripathi, A. (2019). Serverless architecture patterns: Deep dive into event-driven, microservices, and serverless APIs. International Journal of Creative Research Thoughts (IJCRT), 7(3), 234-239. Retrieved from http://www.ijcrt.org
- [100] Challa, S. S. S., Tilala, M., Chawda, A. D., & Benke, A. P. (2019). Investigating the use of natural language processing (NLP) techniques in automating the extraction of regulatory requirements from unstructured data sources. Annals of Pharma Research, 7(5),
- [101] Challa, S. S. S., Tilala, M., Chawda, A. D., & Benke, A. P. (2021). Navigating regulatory requirements for complex dosage forms: Insights from topical, parenteral, and ophthalmic products. NeuroQuantology, 19(12), 15.
- [102] Tilala, M., & Chawda, A. D. (2020). Evaluation of compliance requirements for annual reports in pharmaceutical industries. NeuroQuantology, 18(11), 27. [103] AI-Driven Customer Relationship Management in PK Salon Management System. (2019). International Journal of Open Publication and Exploration, ISSN: 3006-2853, 7(2), 28-35.

https://ijope.com/index.php/home/article/view/128